Worksheets

www.barry4kids.net

Little Ladybird seeks a Husband



To answer correctly all the questions in these worksheets you may like to read the book *LITTLE LADYBIRD SEEKS A HUSBAND* available as a paperback and an e-book at all Amazon sites and also at the publisher's. Talk with your teacher and your schoolmates about these worksheets and visit the children's website www.barry4kids.net.

At pet dog Barry's website www.barry4kids.net you also have other games, colouring books, animal masks, puppets, fun@maths and a lot more activities to learn with fun and be one of the best at school.



School

Teacher

Worksheet 1

www.barry4kids.net

Little Ladybird seeks a Husband

Fill in the blanks:

- 1. When sweeping the _____, Little Ladybird found a gold _____.
- 2. She ran to her neighbour's ______ and knocked insistently at the _____.
- 3. Little Ladybird did not buy . She wanted to keep her slim .
- 4. Tell me, my friend, what should I _____ with that money?
- 5. With such a ______ you'd wake up all the children in the neighbourhood!
- 6. With such ______ one day you'd even eat me!
- 7. The oinks and trots away.
- 8. Disappointed in not finding a _____, Little Ladybird continued to sing.
- 9. John the Rat said that the ______ festivities should begin.
- 10. When they arrived at the ______ Little Ladybird had no _____ bouquet.
- 11. A delicious aroma filled the _____ coming from the kitchen, and he had to taste what was .
- 12. Little Ladybird looks inside the cooking pot and burst into .
- 13. Poor Little Ladybird, after too much ______ she picked the wrong husband!

Words missing: air, bridal, buy, cakes, choice, church, coin, cooking, door, figure, house, husband, kitchen, marriage, pig, tears, teeth, voice.

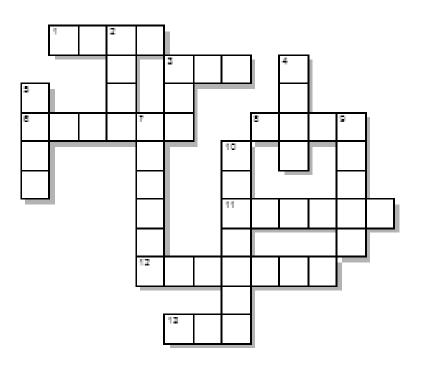


Worksheet 2

www.barry4kids.net

Little Ladybird seeks a Husband

Crosswords



ACROSS

- 1. opposite for poor
- 3. animal that oinks
- 6. a ladybird is this kind of animal
- 8. opposite for fat
- 11. animal that brays
- 12. antonym for wife
- 13. man's best friend

DOWN

- 2. is made of flour, sugar and eggs
- 3. has a lid and serves to cook
- 4. male of the cow
- 5. cats run after them
- 7. we go there to pray and get married
- 9. serves to buy things
- 10. another word for ladybird



Worksheet 3

www.barry4kids.net

Little Ladybird seeks a Husband

Write the cause and effect for each sentence:

1. Little Ladybird was sad because she lived alone.

Cause:	 	
Effect:		

2. Facebook had not yet been invented, so she had not yet met a charming husband. Cause:

Effect:	 		

- 3. She was so happy to find the gold coin that she ran to tell her neighbour about it. Cause: _____ Effect:
- 4. Little Ladybird did not buy cakes because she wanted to keep her slim figure.

Cause:	 	
Effect:	 	

5. As the neighbour loved an extravagant lifestyle, she advised Little Ladybird to buy a dress and matching accessories.

Cause:	 	 	
Effect:			

Barry 4Kids	2								
	Name			Grade	Date//				
	School			Teacher					
	6. With such a voice the donkey would wake up all the children in the neighbourhood.								
	Cause:								
	Effect:								
	7. Because the pig lived in a pigpen, he would not make a good husband to Little Ladybird.								
	Cause:								
	Effect:								
	8. When she remembered she had forgotten her bridal bouquet, John the Rat ran back								
	home to get it.								
	Cause:								
	Effect:								
	9. A delicious aroma filled the air, so John the Rat could not resist to see what was								
	inside the cooking pot.								
	Cause:								
	10. He put his	s hand, then h	is arm, and he leane	ed so far over the p	ot that he fell inside.				
	Cause:								
	inside the coor Cause: Effect: 10. He put his	oking pot. s hand, then h	is arm, and he leane	ed so far over the p	oot that he fell ins				



Worksheet 4

www.barry4kids.net

Little Ladybird seeks a Husband

Word Search

Р	Н	D	0	Ν	К	E	Y	В	Р	S	R
P	\vee	А	Ν	Ι	T	Y	С	Ι	Х	Ι	А
1	Ν	S	Е	С	T	S	U	А	G	Κ	т
G	Ρ	G	L	U	T	T	0	Ν	Y	D	В
м	С	Н	U	R	С	Н	G	С	J	0	U
N	Е	Ι	G	Н	В	0	U	R	D	G	L
F	А	Y	L	А	D	Y	В	Ι	R	D	L
N	G	Т	Μ	А	R	R	Ι	А	G	Е	м

List of Words: bull, church, dog, donkey, gluttony, insects, ladybird, marriage, neighbour, pig, rat, vanity.



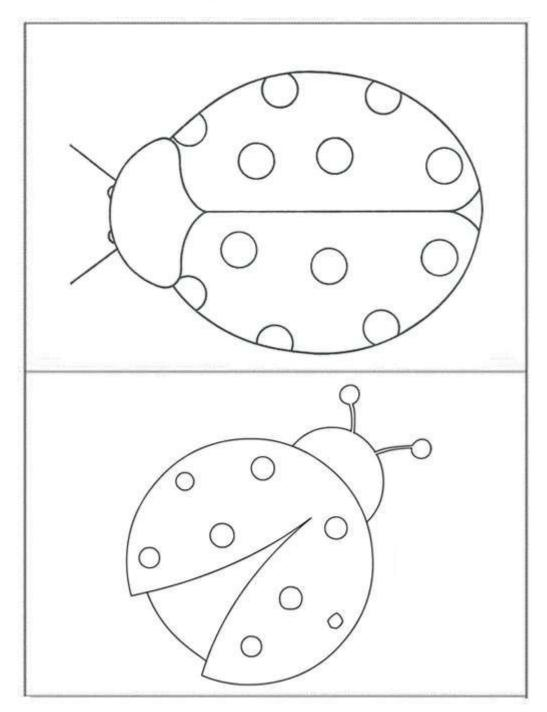
_____ Grade _____ Date __/__/

_____ Teacher _____

Colouring page 1

www.barry4kids.net

Little Ladybird seeks a Husband






_____ Teacher _____

Colouring page 2

www.barry4kids.net

Little Ladybird seeks a Husband






Colouring page 3

www.barry4kids.net

Little Ladybird seeks a Husband





School _____

___ Teacher ___

Hand Puppets

www.barry4kids.net

Little Ladybird seeks a Husband

Instructions

Puppets are a great tool you can use to stretch your imagination. Puppets can be made using any supplies you like. That's why there are different types of puppets: hand puppets and stick puppets, finger puppets, paper bag puppets, and even sock puppets.

Hand puppets demand a little work because you need to hand sew front and back felt pieces together. You may then ask an adult to help you. When your puppets are all done, you may start staging a performance at home, or at school, and invite your friends. In the following pages you'll find the templates for creating the main characters taken from Little Ladybird seeks a Husband.

Supplies you need for each puppet:

- 1. one A4 white cardboard sheet
- 2. Body and head: felt in the colours you like

3. Details (nose, ears, belly, others): pieces of scrap coloured felts. Make the eyes out of felt, or buy google eyes instead

- 4. Sewing needle and thread in the colours matching the felts; thimble
- 5. Fabric scissors
- 6. Black marker
- 7. Glue (optional)

Instructions:

1. Print out the template(s) on a A4 white cardboard sheet.

2. Cut out the template with the scissors. Then cut out your puppet out of the felt. For some puppets length must be increased (centimetres as shown on the template) when cutting out of the felt. Be careful with the scissors!

- 3. Apply/sew the details (mouth, nose, eyes, etc.) to the front piece of the puppet.
- 4. Hand sew the front and the back pieces together.
- 5. Paint any final detail, for example whiskers or eyebrows.



Hand Puppets

www.barry4kids.net

Little Ladybird seeks a Husband

Images and templates

Below you'll find images of felt hand puppets created for the characters of the children's play Little Ladybird seeks a Husband.

Click on each image to get the respective template and make your own hand puppet according to your imagination.

Have fun!

